Redes Digital Signage como Sustrato parabrindar Conectividad a Dispositivos IOT

Leveraging on Digital Signage Networks to Bring Connectivity IOT Devices

J. David de Hoz^{1*}, Jose Saldana¹, Julián Fernández-Navajas¹, José Ruiz-Mas¹, Rebeca Guerrero Rodríguez², Félix de Jesús MarLuna², Raúl Iván Herrera González²

¹ Universidad de Zaragoza-España. 2 Universidad Tecnológica de Durango, México.

RESUMEN

El número de dispositivos conectados a Internet supera actualmente a la población mundial por más de tres veces y se espera que esta cifra se duplique en los próximos cinco años. El Internet de las Cosas es un concepto que describe esta tendencia y perfila ciertos aspectos de diseño y funcionalidad que los nuevos dispositivos deben incorporar para lograr una integración exitosa en Internet. En este sentido, las redes digital signage utilizadas tradicionalmente para los medios de comunicación audiovisual cumplen muchas de las características requeridas en el contexto del Internet de las Cosas: interoperabilidad, movilidad, escalabilidad y ubicuidad; relativas tanto al acceso y control de dispositivos como a la información que estos generan. En este trabajo se plantea el poder de emplear la red digital signage propuesta como sustrato para poder conectar otros tipos de dispositivos para que así puedan aprovechar las ventajas de estas redes. Para ese fin, se discuten los principales problemas existentes en esta integración, prestando especial atención al esquema de túnel bidireccional utilizado en la solución digital signage propuesta. Los efectos de este enfoque de tunelación se analizan en escenarios con limitaciones de ancho de banda y se proponen diferentes soluciones. Con ello se consigue mejorar el rendimiento del túnel en movilidad, facilitando la integración de más dispositivos al Internet de las Cosas al permitir que puedan integrarse en este tipo de redes.

Palabras clave.- Digital signage, Internet de las Cosas, Port forwarding, Redes móviles, OpenSSH tunneling.

ABSTRACT

The number of Internet-connected devices exceeds the world's population by more than three times and this figure is expected to be doubled within the next five years. The Internet of Things is a concept that describes this trend and outlines certain aspects of design and functionality that new devices should incorporate for a successful integration into the Internet. In this respect, Digital Signage networks traditionally used for audiovisual media, accomplish many of the characteristics of the Internet of Things devices: interoperability, mobility, scalability and ubiquity, both in terms of access and control of devices and regarding the information they generate. This paper raises the power to employ a proposed Digital Signage network as a substrate to connect other types of devices that can benefit from the advantages of this kind of networks. For that aim, the main problems for this integration are discussed, mainly those related to the bidirectional tunneling scheme used in the proposed Digital Signage solution. The effects of this tunneling approach are analyzed in scenarios with bandwidth constraints, and different solutions are proposed. Tunneling performance in mobility is improved, to increase the amount of Internet of Things devices and applications that can benefit from this type of network.

Key words.- Digital signage, Internet of things, Port forwarding, Network mobility, OpenSSH tunneling.

1. INTRODUCTION

The Internet of Things (IoT) is changing the traditional concept of the Net. In this new scenario universal connectivity arises, as the interconnection of networks with different devices and services becomes possible.

This concept also comprises a change in the paradigm supporting the structure of the Internet.

The IoT is composed by different networks that aim to provide communication systems, telephony, network security, control and operation of connected devices around the world, allowing the ability to incorporate, review and distribute information and knowledge across the network [1 and 2]. By 2020 the number of devices connected to the network for each individual is expected to be 6.6 (Table 1) [3]. This fact encourages the creation of applications with high potential to analyze data and process information, in order to

La Revista Científica TECNIA protege los derechos de autor bajo la Licencia 4.0 de Creative Commons: Attribution 4.0 International (CC BY 4.0). Corresponding:

^{*} E-mail: dhoz@uizar.es

identify trends and patterns from the data provided by ubiquitous sensors and control systems [4].

The increase of the number of connected devices influences the authorship of the information available online. According to recent studies [3 and 5], a significant part of the information published

on the Internet is automatically generated by connected devices (Figura 1). Therefore, the nature of the information and its increasing amount makes it necessary to develop technology able to facilitate the processing of this information through systems that enable interoperability between devices [6]. Constant

Table 1 . Connected devices vs. world population [3].
---	---	----

	2010	2015	2020
Connected devices	12.5	25	50
Connected devices for each	1.84	3.47	6.58
people			
World population	6.8	7.2	7.6

Information generated by traditional Information generated by traditional Vs mobile devices in 2013 Vs mobile devices by 2020 Mobile Mobile digital digital content content 17% 27% Other Other digital digital content content 73% 83%

Figure 1. Scheme Information generated by mobile devices [4].

network deployment adds value to commodity, making it feasible the new conception of extending Internet to Everything [7].

Digital Signage (DS) is a technology focused on selective broadcasting of audiovisual media such as video, animation, sounds, images and interactive applications [8]. This broadcasting is usually made on screens distributed on wide areas on which contents are segmented according to its location. In parallel, DS networks [9] can be defined as those required to connect these audiovisual devices with the servers providing the contents to be displayed. DS requires a logical network allowing flexibility, reliability and control regardless of the geographic location of each device. The main purpose of such networks is to communicate multimedia content, in some cases with interactive capabilities through recent digital technology devices. The main structure of a DS system

is composed of two elements: (1) the players, i.e. the devices that reproduce the content and (2) a central server or core network, as a DS cloud, which provides access to different services, control devices and content distribution.

When a DS system is deployed, a number of connected devices are spread in a geographical zone. Thus, if they are equipped with specific communication interfaces, the DS technology can be raised to interconnect other types of devices in a transparent way, providing scalability and mobility just as the IoT paradigm states. The DS element would then act as a relay for connecting other wireless devices to the network, sharing its backhaul link with them. So a third element should be added to the scenario, namely the IoT devices. We will call them "alien devices" in this document (Figura 2). Obviously, security and privacy issues may arise if this scheme is

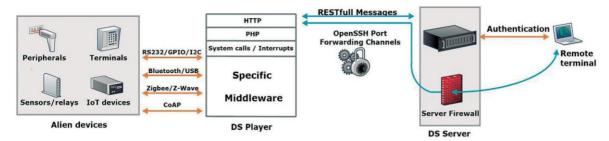


Figure 2. Integration scheme for alien devices into DS network throught DS players.

followed, taking into account that the player will act as a relay for the information of other devices.

It can be said that nowadays DS technology lacks standardization, and a clear description of its functionality does not exist so far. In this paper a specific solution is presented, based on open technology applied to both the central server and the players composing the DS network. This design has been elaborated making an efficient use of the concept of IoT, to generalize interactivity and accessibility through the DS network. To achieve this goal, every player is controlled via a web interface, real-time control is permitted through servers and a bidirectional tunneling connection scheme is used between servers and players. In this paper the structure of a DS network is presented, which has been deployed in real scenarios. Different use cases including a number of wireless devices are also considered. In addition, different mechanisms for optimizing its communication system, based on bidirectional tunneling, are studied. The remainder of the paper is organized as follows: In Section II (Related Work) common IoT features and DS classic systems are pooled. In Section III a proposed architecture for DS is explained. The section is focused on introducing all DS elements. Its communication scheme is also presented to justify its use with IoT devices. Also two ongoing projects are analyzed. Section IV describes some limitations of the tunneling described communication approach, and how to overcome them. Two test beds are proposed to measure and optimize communications performance and Section V ends this paper with the conclusions.

2. RELATED WORK

In [10], a decentralized architecture is proposed for a DS network integrating Radio Frequency IDentification (RFID) systems. Its implementation by some companies in the sector is described. The proposed design includes elements of great

relevance when considering a more general use of the network following the IoT paradigm. Security in communications is implemented and its architecture allows a flexible network deployment. The presented architecture is based on the decentralization of services, applications and network functions. The network included in this scheme allows the integration of various elements related to RFID technology and also allows sending visual messages to users through DS devices.

In the present article, although this type of network is not intended to be used in a more widespread sense, the importance of decentralizing processing services, running applications and communication control is stressed, as this increases scalability and resilience to failure. These ideas are kept in proposals for generic decentralized networks that are postulated as suitable platforms for a diverse number of services and applications for Internet of Things [11].

Given these ideas, the DS system presented incorporates certain aspects of decentralized networks in order to develop a layered platform, flexible enough to adapt to any communication need or device requirements in terms of software or hardware. This network is intended to allow traditional DS players with other devices without requiring substantial hardware or software changes. Thereby, this DS network becomes valid forsupporting applications and services for the IoT paradigm, in which a traditional DS player becomes a possible relay for other devices, applications or services. Two examples of ongoing projects are explained below.

All in all, the contribution of this paper is twofold: (1) an architecture for a DS network is presented based on open technology and mature protocols: Transmission Control Protocol (TCP) over Internet Protocol (IP), OpenSSH and Hyper Text Transfer Protocol (HTTP); (2) the performance of bidirectional secure tunnels sharing a connection is studied. Both questions have been implemented and studied in real scenarios.

3. PROPOSED ARCHITECTURE FOR DIGITAL SIGNAGE

In the proposed design, several factors are considered: (1) The underlying Operating System (OS) of the players and the servers; (2) the web technology used to display and manage the content; (3) the structure of the content as web apps; and (4) the security in network communication and the flexibility in deploying this network in a way that it does not require complex configurations, allowing an overall management of device groups and content channels.

In DS, the reliability of the whole system is very important to reduce as much as possible the human interaction required for maintenance. This is an important feature in most DS devices whose required operating service is 24/7. For that reason it is necessary to address all the elements of the system as a whole. Although policy usually leads to closed solutions rather monolithic for certain scenarios, in our case, the design of the whole system is carried out in layers following several recommendations stated for "fog computing" [11]. This scheme can provide network services to other applications beyond web content prepared expressly for DS, thus promoting the interconnection and communication with other various devices. The DS network provides basic services, all of them incorporating encryption, and transparent management on communication establishment and monitoring:

- A bidirectional transmission channel for high and low priority content.
- A bidirectional transmission channel to manage content applications or configure the player, generally webbased.
- A bidirectional transmission channel, with high priority, for internal network signaling. It is also used for notification of high priority events and alarms
- Communication between devices on the same DS network. If necessary, the DS cloud can set authorized tunneled connections when requested by any application between two or more devices. These authorizations are based on policy rules following ownerships and granted rights from networking administrators.

NetworkschemeThe DS network previously presented has a logical hybrid connection scheme (Figura 3). It mainly follows a logical star architecture, where each device is connected to the centralized cloud services through the Internet. However, in certain cases, DS devices can communicate with each other without using these centralized cloud services.

This usually occurs when the devices are in the same local network and the distribution of the same contents to every device is required. However, the DS network can also provide tunneled communication with other devices if needed (Figura 4). The communications between the players through the cloud also follow a bidirectional tunneling scheme. This approach shares some similarities with some schemes outlined in IP Mobility protocols [12 and 13], allowing real-time access to devices from any terminal connected to Internet.

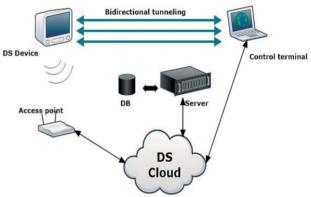


Figure 3. Tunneled communications in DS network.

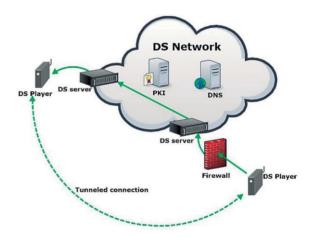


Figure 4. Tunneled connection between players on different networks.

Communications security

This aspect of the DS network is addressed by introducing tunneled communications encryption via SSL (Secure Socket Layer). Encryption is performed using pairs of public-private RSA keys of 2048 bits (RSA-2048) that are assigned at the factory. The device registration and allocation to end users in the cloud is performed at the time of purchase or renting. This type of security helps to protect the integrity of the data and to certify the source, thereof avoiding



Figura 6. Indoor layout of the screens on buses.

potential phishing attacks when updating contents [14]. In addition, this communication permits the tunneling of different traffic between a local process and a remote service. This is set thanks to the Secure SHell (SSH) port forwarding feature. Securing communications following this scheme does not require significant modifications on existing software and services.

Quality of service (QoS)

Communications can be classified according to their level of priority into three groups: control, management and content distribution. In DS networks, most QoS degradation scenarios are often linked to a high degree of congestion in the local Internet access nodes. For that reason, a QoS system based

on 802.11e devices [15, 16 and 17] and including standard queuing disciplines when available [18] has been implemented in our DS system, thus improving Internet access of high priority communication.

Elements of the system

Screens Network for public transport in Mexico City.- In Mexico City, we are collaborating with a local content provider to equip buses with DS players using 3.5G+ connectivity. These devices also include a Global PositioningSystem(GPS)forgeopositioningthebuswith which to offer other future services under development. These players are in a mobility environment with moderate bandwidth and connectivity constraints, which our system has to overcome.



Figure 5. Public transport bus in Mexico City.




Figure 7. AirPI device for measuring environmental parameters.



Figure 8. Totem STI installed in Durango Fair 2014.

The network will consist of 300 units (screens in buses, see Figura 5 and 6) operating at the same time. The geo position of all buses is centralized through the DS network and this allows us to develop tailored applications and services for travelers (better controlling the bus service times). At the same time, advertisers can restrict the display spots in certain geographical areas of interest. The system is however partly decentralized, as players can communicate each other directly when downloading information at bus stations. This feature reduces downloading times as information is downloaded from the cloud only once, and then transmitted to other players. These devices can also execute contents and applications locally, thus avoiding occasional connectivity loss to be noticed by passengers.

Network sensors for air quality.- AirPi platform [19] is a clear example of an alien device to be incorporated into the DS network already described.

This element has several environmental sensors and functions that can be added as expansion shields for RaspberryPi platform [20], a System on Chip (SoC) device with a Reduced Instruction Set Computing (RISC) processor based on Acorn RISC Machine (ARM) technology. Its integration into our DS network was simple and allowed the real-time monitoring of the status of all its sensors and devices. A DS player together with an AirPi (Figura 7) can provide audiovisual information and weather statistics alongside helps government institutions to measure air quality parameters on different parts of the city.

This device has been successfully installed inside audiovisual outdoor cabinets called "totems" (Figura 8) and operates in parallel to their DS player which manages the digital screen inside the totem. Thanks

to DS flexibility, it can be controlled just as another DS device in the network.

In this scenario, AirPI can get its running applications updated through a DS content channel. These updates can be done specifically to one device, some of them or all, exploiting content channel services in DS network. The environmental parameters measured by this device can also be monitored in real time and use the network event log to also review available historical data and statistics. Finally, an AirPi can interact with a Digital Signage Player directly to report data required for displaying it on screen, or any content in the player can query information directly to AirPi.

4. TESTS AND RESULTS

As shown in Figura 3, the proposed architecture considers a number of bidirectional SSH tunnels between the DS device and the control terminal. It has been observed that this system presents problems when the information is transmitted through port forwarding. In this scenario, SSH works as an extendable proxy: half of the proxy is local and the other half is on a remote machine. Both halves communicate with each other through a forwardertcpip channel [21]. However, all the recent OpenSSH implementations include an incoming buffer with a fixed size of 2 Mbytes [22], set on the local forwardertcpip channel side. As a result, when there is an intensive throughput application sharing a session with other flows, the overall latency increases because the size of that incoming buffer degrades the overall performance.

These problems are well-known in the literature [23], and optimizations of OpenSSH implementation have been proposed, but mainly intended to improve

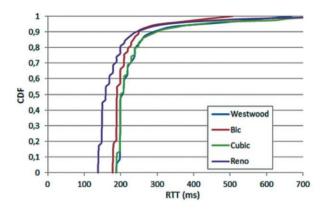


Figure 10. Comparison of the latency with 2% packet loss.

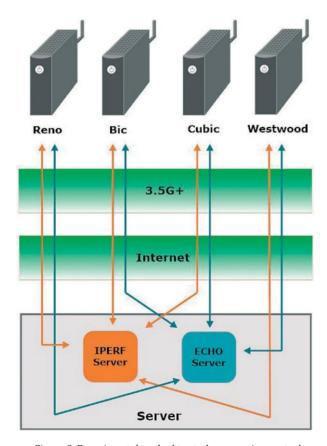


Figure 9. Experimental testbed to study congestion control aglorythms through independent port-forwarded OpenSSH channels.

throughput performance, not latency. To overcome this problem, we propose not to multiplex tunneled connections through the same SSH session. Instead, the connections of each player with the server should be generated in different SSH sessions. This allows each SSH session to have its own incoming buffer, thus preventing high latency values to propagate

from one flow to another. It also allows SSH to apply DiffServ using the type of service (ToS) field of the packets from each session, allowing Linux default queuing discipline (pfifo_fast) to coordinate datagrams sending, based on their priority [18]. This approach does not require kernel modifications on most devices and facilitates future implementation

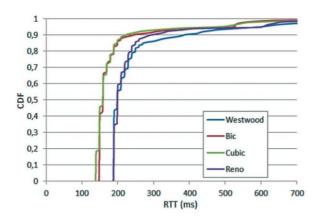


Figure 11. Comparison of the latency with 5% packet loss.

on embedded android systems.

In order to study and optimize this approach, we next separately analyze two aspects: performance evaluation of the main TCP variants' congestion control, and latency degradation at application layer. According to the results, the validation of this communication scheme will be discussed.

Performance of TCP congestion control variants

To study the impact of buffering in port-forwarding connections using OpenSSH 6.6, a series of measurements have been made in communications between DS players and servers. The proposed testbed is as follows: four players are connected to the Internet with a 3.5G+ Huawei E173 modem each. This device allows High Speed Downlink Packet Access (HSDPA) 7.2 Mbps for the downlink channel and High Speed Uplink Packet Access (HSUPA) 2.1 Mbps for the uplink channel. All the players are running OpenSSH 6.6 in a Linux OS based on kernel 3.10.48. Each player runs a different TCP congestion control algorithm to test the upload channel. Connections with the server are made synchronously to prevent random effects to affect only one single connection. 3G signal level is -75 dBm in all devices, and all measurements were taken with the vehicle at rest.

Each tests series consists on a set of 15 transmissions run in different hours of the day. On each test two

tunnels are established through independent SSH port-forwarded connections from all players to a private testing server at Montreal, Canada, in the same datacenter where our DS cloud is hosted. This private server is linked to the cloud but during experiments its services were set offline. On the first connection, Iperf tool [24] is used to generate traffic for 120s and to measure statistics, and NetEm [25] is configured on the Point to Point Protocol (PPP) network interface of each player to model bursty packet losses. A 2% and 5% packet loss scenarios are modeled in order to study the worst cases on High-Speed Packet Access (HSPA) while the terminal is moving [26]. On the second tunneled connection of each player, a Python script is used to sample Round Trip delay Times (RTT) using echo server port through the second port-forwarded channel for interactive connections. The scheme is shown in Figura 9. The tested TCP variants are Reno, Bic, Cubic and Westwood.

The results presented in Figura 10 and Figura 11 represent the Cumulative Distribution Function (CDF) of Round Trip delay Time (RTT) values which indicates that the policies implemented to prevent high latencies at the interactive tunnel are working correctly.

In all the tests performed, 85% echo packets are under 350 ms latency while Iperf is transmitting. In these circumstances, if an interactive application with low bandwidth requirements needs to transmit, its RTT

Table 2. Throughput measured at ppp interface.

	Westwood	BIC	Cubic	Reno
2% packet loss	397 Kbps	340 Kbps	422 Kbps	355 Kbps
5% packet loss	193 Kbps	222 Kbps	240 Kbps	210 Kbps

will not increase due to parallel data flows, allowing the interactive application to work correctly.

The bandwidth usage is summarized in Table 2, where Cubic obtains the best performance mark. This result is similar to the one obtained in experiments run on non-tunneled connections [27]. In Figura 11, a slightly poor Westwood performance is detected. This may be

caused by the interaction of OpenSSH with RTT traffic flow values: Westwood congestion window depends on RTT traffic flow values and these figures are altered in port-forwarding connections due to the proxy behavior of OpenSSH. This is clearly shown only on Figura 10, butthis slight degradation is always present.

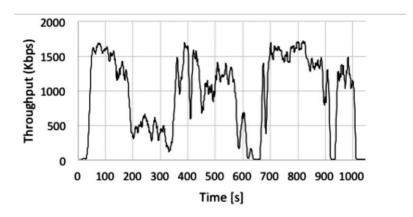


Figure 14. Upload throughput measured at field test on a car.

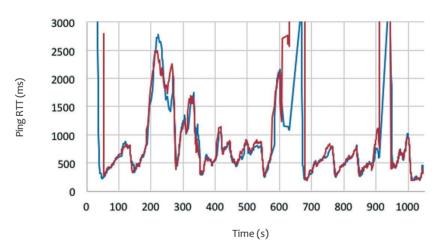


Figure 15. Comparison between Latency on second tunnel using echo messages and IGMP when Iperf is transmitting. Values above 3 seconds have been cut, since we consider this value as the threshold of a disconnection.

Table 3. Port-forwarded and igmp communication results.

	IGMP	Port Forwarded echo
Conectivity	90%	89%
RTT average	622 ms	632 ms

Latency degradation at application layer

It is necessary to analyze the impact of tunneling at application level and to measure the RTT performance penalty that port-forwarded communications may imply. To measure this degradation, a test in a scenario including mobility (Figura 12) is performed as follows: One player is set in a car and it is connected to the Internet using the same 3.5G+ modem introduced before. The car follows a 20 min. bus city trip at Durango, Mexico (Figura 13). There is an Internet Group Management Protocol (IGMP) ping sample each second besides the two port forwarded connections. The RTT measured through echo pings sent by the Python script through the tunneled connection is compared to the RTT presented

by plain IGMP pings. This information helps to measure RTT penalties regarding to port forwarding connection. All these measures are performed in presence of background traffic generated through Iperf to measure bandwidth over time. This scheme is presented is Figura 12.

According to the results shown on Figura 14, Figura 15 and summarized on Table 3, the degradation of the tunneled communications is less than a 1.7% in terms of RTT, barely degrading connectivity.

Validation of DS communication scheme

Communications do not seem to be affected when

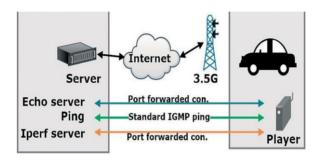


Figure 12. Experimental motion tested to measure latency degradation in port forwarded communications in presence of background traffic (Iperf).

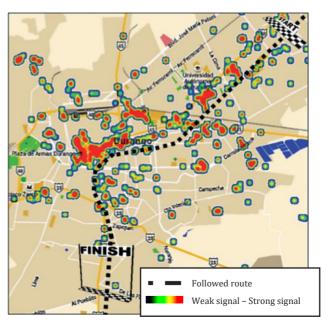


Figure 13. City trip followed in Durango superimposed on 3G Movistar signal level provided by OpenSignal.

using tunneled connections through OpenSSH portforwarding as detailed above. The average latency in presence of background traffic sharing PPP connection is high despite using DiffServ due to the mobility and 3G coverage fluctuations. However, this approach may still be valid for communications between IoT devices. For example, this communication may employ protocols conforming to the Representational State Transfer (REST) architecture constraints [28], as the Constrained Application Protocol (CoAP) or HTTP, which does not require low RTT values to work. The use of RESTful protocols, particularly HTTP, also allows easy interoperability with external information systems as ThingSpeak [29] through HTTP methods GET, POST, PUT and DELETE.

5. CONCLUSIONS

This paper has presented a DS network able to distribute, collect information and control devices in real time. They are being deployed in public screens traveling in buses, and employed as relays for connecting IoT devices. The connection problem of these devices in mobility has been addressed.

After analyzing the causes of OpenSSH port-forwarding limitations it is concluded that bidirectional tunneling scheme based on port-forwarding lacks dynamic incoming buffers, generating undesirable effects when sharing SSH session with intensive throughput applications. However, the solution of this problem is feasible without modifying OpenSSH core implementation, by using different SSH sessions for each flow and applying Diffserv.

Results from tests performed conclude that this scheme works in environments with packet loss and mobility without degrading latency. As future work, we want to test that all security features provided by open SSH as a process-to-process protocol have barely noticeable performance degradation at application level. Although this approach cannot be deployed in a widespread sense, this communication scheme has immediate application on many existing devices on the market with enough hardware features, allowing fast development of new IoT devices and services.

ACKNOWLEDGMENTS

This work has been partly financed by CONACYT (PEI 682/2014); Servicios d TI de Durango S.A. de C.V.; Ateire S.A.C., and ER H2020 Wi 5 project (Grant Agreement no: 644262).

REFERENCES

- [1] Edson B 2014 *Creating the Internet of Your Things*Microsoft Corporation
- [2] CISCO 2014 The Internet of Things Reference Model [Online] http://cdn.iotwf.com/resources/71/IoT_ Reference _Model _White _Paper_June_4_2014.pdf (2015, November)
- [3] CISCO 2014 *The Zettabyte Era: Trends and Analysis* [Online] (2015, November)
- [4] Evans D 2011 The Internet of Things. How the Next Evolution of the Internet is Changing Everything [Online] (2015, November)
- [5] Turner V and Gantz J F 2014 The Digital Universe of Opportunities: Rich Data and the Increasing Value of the Internet of Things [Online] http://www.emc.com/leadership/digital-universe/2014iview/index.htm?cmp=micro-big_data-general-emc (2015, November)
- [6] International Telecommunication Union 2006 ITU Internet Reports 2005: The Internet of Things [Online] http://www.itu.int/osg/spu/publications/internetofthings/ (2015, December)
- [7] Jara J, Ladid L and Skarmeta A, 2013 The Internet of Everything through IPv6: An Analysis of Challenges, Solutions and Opportunities *Journal of Wireless Mobile Networks, Ubiquitous Computing, and Dependable Applications* 4(3) pp 97-118
- [8] Want R and Schilit B N 2012 *Interactive Digital Signage Computer* **45**(5) pp 21-24
- [9] Franck D and Martin A 2011 Digital signage: the right information in all the right places [Online] https://www.itu.int/dms_pub/itu-t/oth/23/01/T23010000150002PDFE.pdf
- [10] Kotak D B and Gruver W A 2009 Distributed Intelligent RFID Systems *IEEE International* Conference on Systems, Man, and Cybernetics
- [11] Bonomi F, Milito R, Zhu J and Addepalli S 2012 Fog Computing and Its Role in the Internet of Things Cisco Systems:San José
- [12] Jaehoon J, Jungsoo P and Hyoungjun K 2004 Dynamic Tunnel Management Protocol *IEEE Xplore* 7 pp 4754 - 4757

[13] Xiaoming W 2003 A framework of enhanced local mobility routing *IEEE Xplore* **3** pp 2030 - 2034

- [14] Cooper E A 2008 Internet X.509 Public Key Infrastructure Certificate and Certificate Revocation List (CRL) Profile [Online] https://tools.ietf.org/ html/rfc5280
- [15] Heinanen J, Finland T, Baker F and WeissW 1999 IETF Network Working Group *RFC2597: Assured Forwarding PHB Group* [Online] http://tools.ietf.org/html/rfc2597 (2015, June)
- [16] Davie B and et al 2002 *IETF Network Working Group, RFC3246: An Expedited Forwarding PHB* [Online] http://tools.ietf.org/html/rfc3246 (2015, March)
- [17] Wi-Fi Alliance 2004 Wi-Fi CERTIFIED™ for WMM™ Support for Multimedia Applications with Quality of Service in Wi-Fi® Networks [Online] http://www.wi-fi.org/wi-fi-in-your-life
- [18] Thomas G and et al *Simple, classless Queueing Disciplines* [Online] http://lartc.org/howto/lartc.qdisc.classless.html.
- [19] Dayan and Hartley T 2013 *AirPi* [Online]. Available: https://airpies.wordpress.com/ (2015, April)
- [20] 2014 What is a Raspberry PI [Online] https://www.raspberrypi.org/help/videos/
- [21] Ylonen T and Lonvick C 2006 *The Secure Shell* (SSH) Connection Protocol [Online] https://tools.ietf.org/html/rfc4254
 - [22] OpenSSH 6.9 2015 Source Code (channels.h) [Online] http://www.openssh.com/portable.html
- [23] Rapier C, Stevens M and Bennet B 2012 High Performance SSH/SCP -HPN-SSH [Online] http://www.psc.edu/index.php/hpn-ssh
- [24] Gates M and et al *Iperf* [Online] https://iperf.fr/ (2014, November)
- [25] Linux Foundation 2009 *NetEm: Network Emulation* [Online] http://www.linuxfoundation.org/collaborate/workgroups/networking/netem (2009, November)
- [26] Esquerra-Soto J A, Pérez-Díaz J A, Amezcua-Valdovinos I and García-Hernández C F 2012

- Performance Analysis of 3G+ Cellular Technologies with Mobile Clients Instituto Tecnológico de Monterrey
- [27] Mascolo S and De Cicco L 2012 TCP Congestion Control over HSDPA: an Experimental Evaluation
- [28] Aghvami A and Aghvami H 2015 Cognitive Machine-to-Machine Communications *IEEE Internet of Things Journal*, **2**(2) April.
- [29] ThingSpeak *Community ThingHTTP*[Online] http://community.thingspeak.com/
 documentation/apps/thinghttp/